Soft Seat (0.375" Orifice)

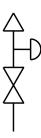
3510 SERIES



- Designed for use with differential pressure transmitters incorporating two isolation valves and an equalizing valve in differential pressure measurement
- Available in block, single flange, or double flange connection for remote or direct installation
- 100% helium leak tested to 1 x 10⁻⁴ ml/s for performance and reliability
- Features a replaceable Delrin® seat, and straight through porting for bidirectional, high capacity flow and easy roddable cleaning
- Blow-out proof stem provides a secondary stem seal in the full open position
- FKM o-ring seal and PTFE back-up ring below the stem threads to protect from corrosion and galling
- · All stem threads are rolled for strength and ease of operation
- One-piece bonnet with a metal-to-metal seal to the valve body below the bonnet threads
- Slotted spring pin to prevent accidental loosening
- Color coded vinyl dust caps for bonnets and stems
- Non-rotating stem tip standard on isolation valves

Flow Schematic





SPECIFICATIONS				
Materials	Zinc-Nickel plated Steel, electropolished 316 Stainless Steel*			
Connection	Flange-flange, 1/2" NPT-flange, 1/2" NPT-1/2" NPT			
Pressure ratings	6,000 psi @ 200 °F			
Orifice size	0.375"			
Flow coefficient	C _V 3.0			
Stem seal & type	All 316 Stainless Steel stems with FKM o-ring and PTFE back-up ring below the threads			
Options	Panel mountings, o-ring materials, handles, packings, regulating stem and stem tips			
Weight	Approximately 6.5 lb.			

^{*} All 316SS products meet the requirements of NACE MR0175/ISO 15156-3.

For NOSHOK Valves with Steel valve types:



WARNING: This product can expose you to chemicals including Lead, which is known to the State of California to cause cancer and birth defects or other reproductive harm. For more information go to www.P65Warnings.ca.gov


For NOSHOK Valves with Stainless Steel valve types:



WARNING: This product can expose you to chemicals including Chromium (VI) and Nickel, which are known to the State of California to cause cancer and birth defects or other reproductive harm. For more information go to www.P65Warnings.ca.gov

SERIES	3 3-valve		
SEAT	5 Soft seat, 0.375" orifice		
PROCESS TYPE	1 Differential pressure		
CONNECTION	0 1/2" NPT standard or flange		
VALVE TYPES	MFC Flange-Female, Steel	MFS Flange-Female, Stainless Steel	MMC Flange-Flange, Steel
	FFC Female-Female, Steel	FFS Female-Female, Stainless Steel	MMS Flange-Flange, Stainless Steel

Please consult your local NOSHOK Distributor or NOSHOK, Inc. for availability and delivery information.



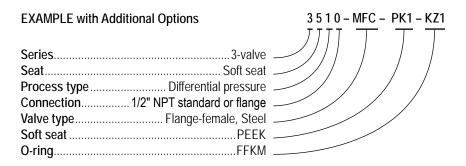
To meet all of your specific application requirements, the following additional options are available for these manifold valves. To order all or any of these options, simply add them to the part number as follows:

SOFT SEATS	PK1 PEEK	KF1 PCTFE	
O-RINGS*	EM1 EPDM	KZ1 FFKM (Kalrez® 3018 or equivalent)	NB1 NBR
HANDLES	HL3 1" Round knurled	HL4 1-3/8" Phenolic	HL5 1-3/4" Phenolic

 $Please\ consult\ your\ local\ NOSHOK\ Distributor\ or\ NOSHOK,\ Inc.\ for\ availability\ and\ delivery\ information.$

Please note that the standard o-ring in all the NOSHOK valves is FKM and the standard handles are isolation "T" handles (HL8) and equalizing "T" handles (HL2).

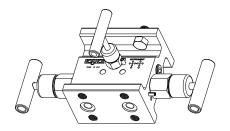
The handle material will always match the material of the valve, unless otherwise specified. For example, the "T" handle on the 3510-MFC will be Steel. When only the standard configuration is needed, no additional designations are necessary. Please consult the factory for special application requests.



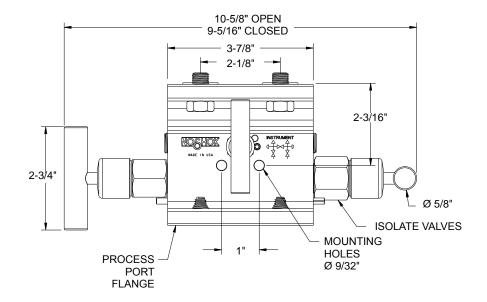
^{*} Other o-ring materials available on request.

Dimensions

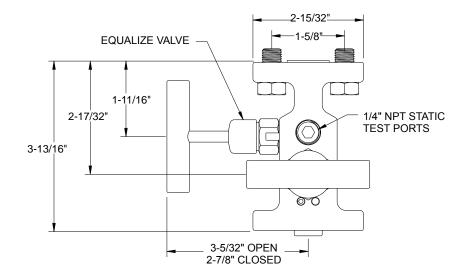
Flange-Flange



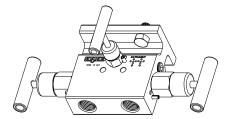
Top View



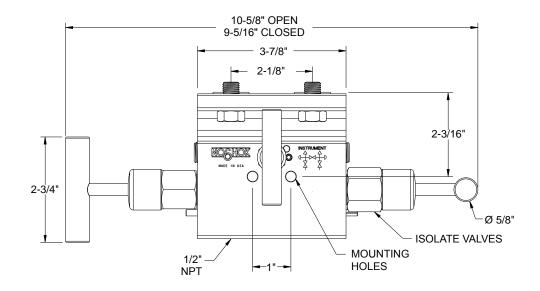
Side View



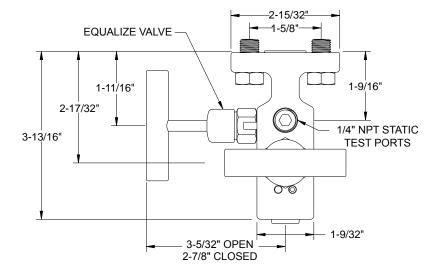
Flange-Female





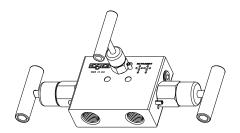


Side View

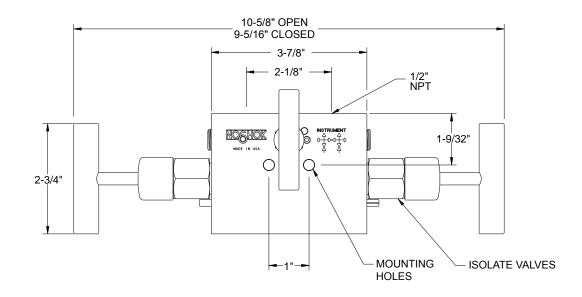


Dimensions

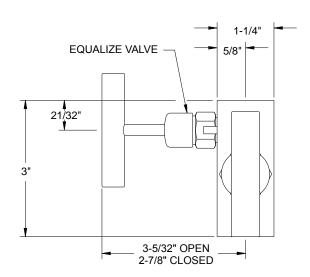
Female-Female

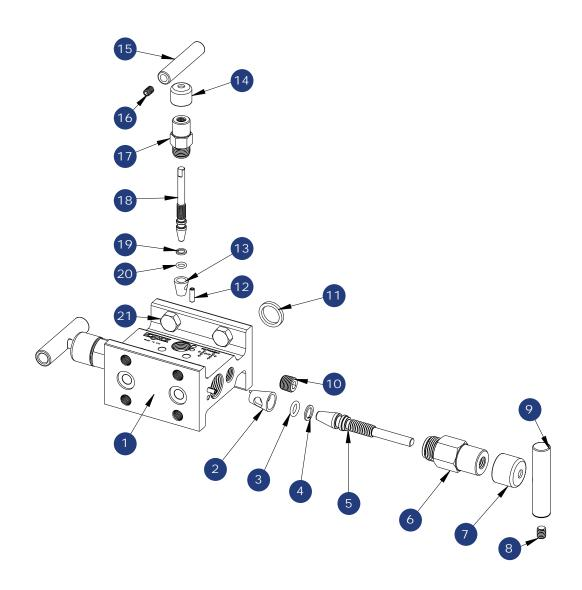


Top View



Side View





- 1 Valve body2 Delrin® seat
- **3** FKM o-ring
- 4 PTFE back-up ring5 Non-rotating stem assembly
- 6 Valve bonnet
- 7 Blue dust cap
- 8 Set screw
- 9 Valve "T" handle
- 10 Plug11 Gasket ring

- 12 Slotted spring pin13 Delrin® seat
- 14 Green dust cap
- 15 Valve "T" handle
- 16 Set screw
- 17 Valve bonnet
- 18 Valve stem
- 19 PTFE back-up ring
- 20 FKM o-ring
- 21 Head bolt