## Needle Valves Block & Bleed, Hard Seat





- Block & bleed design allows pressure to be bled off without disturbing the permanent piping installation, allowing quick and easy removal or replacement of instruments
- 100% helium leak tested to 1 x 10<sup>-4</sup> ml/s for performance and reliability
- Blow-out proof stem provides a secondary stem seal in the full open position
- FKM o-ring seal and PTFE back-up ring below the stem threads to protect from corrosion and galling; PTFE or Graphite packing optional
- · All stem threads are rolled for strength and ease of operation
- One-piece bonnet with a metal-to-metal seal to the valve body below the bonnet threads
- · Slotted spring pin to prevent accidental loosening
- Vinyl dust cap for bonnet and stem (non-packing)
- 0.090" bleed hole located on the bottom is controlled by a 1/4"-20 UNF-2A bleed screw

SPECIFICATIONS			
Materials	Zinc-Nickel plated Steel, electropolished 316 Stainless Steel*		
Connections	1/4" & 1/2" NPT Male-female & Female-female configurations		
Pressure rating**	10,000 psi @ 200 °F		
Orifice size	0.187"		
Flow coefficient	C <sub>V</sub> 0.44		
Stem seal & type	All 316 Stainless Steel stems with FKM o-ring and PTFE back-up ring below the threads, PTFE or Graphite packing optional		
Options	Panel mountings, o-ring materials, handles, packings, regulating stem and stem tips		
Weight	Approximately 1.3 lb. up to 1/2" Approximately 4.5 lb. Large Hex, Female-Female Approximately 6 lb. Large Hex, Male-Female		

\* All 316SS products meet the requirements of NACE MR0175/ISO 15156-3.

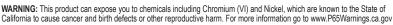
\*\* If a packing option is chosen, maximum pressure rating is 6,000 psi. Refer to the "Pressure vs. Temperature: Packing Style with Compatible Fluid" chart at the back of this catalog.

For NOSHOK Valves with Steel valve types:



WARNING: This product can expose you to chemicals including Lead, which is known to the State of California to cause cancer and birth defects or other reproductive harm. For more information go to www.P65Warnings.ca.gov



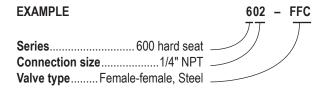


NOTE: All NOSHOK valve products conform to the MSS SP-99 instrument valves standards, and valves supplied with packing also conform to MSS SP-132 compression packing systems for instrument valves standard.



SERIES	6	600 Series, hard seat		
CONNECTION SIZES	02	1/4" NPT	04	1/2" NPT
VALVE TYPES	MFC	Male-Female, Steel	MFS	Male-Female, Stainless Steel
	FFC	Female-Female, Steel	FFS	Female-Female, Stainless Steel

Please consult your local NOSHOK Distributor or NOSHOK, Inc. for availability and delivery information.



To meet all of your specific application requirements, the following **additional options** are available for these needle valves. To order all or any of these options, simply add them to the part number as shown in the diagram below.

## NOTE 1: The example shown includes ALL possible additional options. Please include ONLY the options required for your application when building your part number. (EXAMPLE: 602-FFC-P2)

NOTE 2: When a packing option is selected, an o-ring option is NOT available.

ORDERING INFORMATION - ADDITIONAL OPTIONS							
PACKINGS <sup>†</sup>	P1	PTFE	P2	Graphite			
STEM TIPS	T1	Non-rotating (316 Stainless)	Т6	Ball (carbide)	T8	Ball (Monel)	
	T5	Ball (440C Stainless)	T7	Ball (ceramic)	Т9	Non-rotating regulating (316 Stainless)	
O-RINGS*	EM1	EPDM	KZ1	FFKM (Kalrez® 3018 or equivalent)	NB1	NBR	
PANEL MOUNTINGS	PM1	Panel mount (1 nut)	PM2	Panel mount (2 nuts)			
HANDLES	HL4	1-3/8" Phenolic	HL5	1-3/4" Phenolic			

Please consult your local NOSHOK Distributor or NOSHOK, Inc. for availability and delivery information.

† If a packing option is chosen, maximum pressure rating is 6,000 psi. Refer to the "Pressure vs. Temperature: Packing Style with Compatible Fluid" chart at the back of this catalog.

\* Other o-ring materials available on request.

Please note that the standard o-ring in all the NOSHOK valves is FKM and the standard handles are "T" handles (HL2).

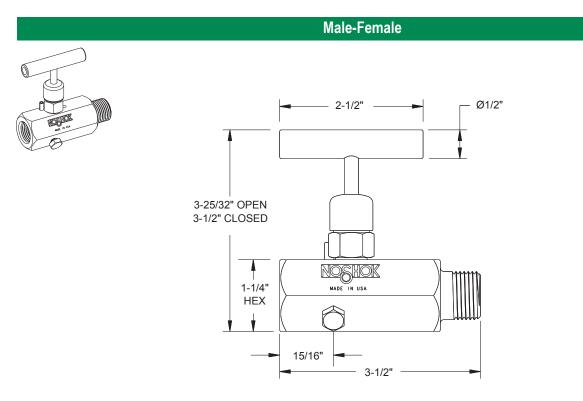
**EXAMPLE** with Additional Options

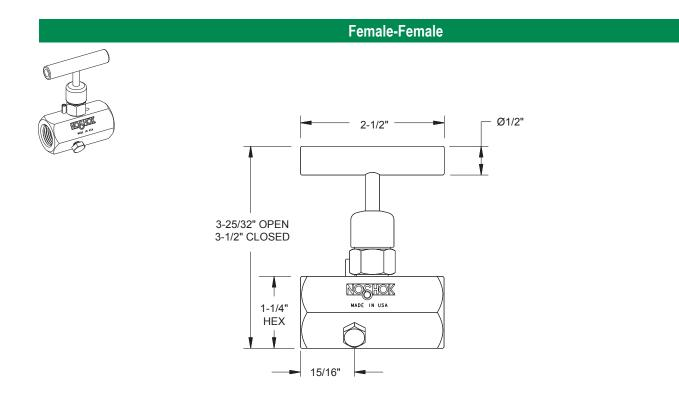
The handle material will always match the material of the valve, unless otherwise specified. For example, the "T" handle (HL2) on the 602-FFC will be Steel. When only the standard configuration is needed, no additional designations are necessary. Please consult the factory for special application requests.

Series		<i>J</i> ŢŢŢŢŢ		
	1/4" NPT		/	
Valve type	Female-female, Steel 💷			
Packing	PTFE		/	
Stem tip	Non-rotating			
Panel mount	Panel mount (2 nuts)			
	1-3/4" Phenolic			

6 02 - FFC - P1 - T1 - PM2 - HL5

## Needle Valves Dimensions



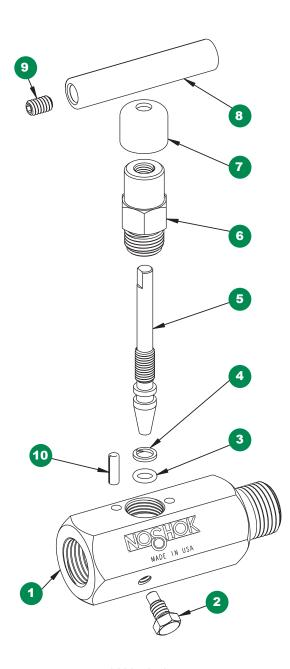


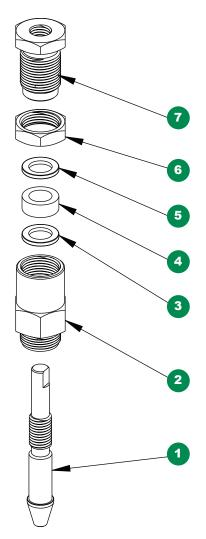
For panel mount, packing, & stem tip dimensions, see pgs. 64-67.



**Option With Packing** 

## Block & Bleed, Hard Seat





- 1 Valve body 2 Bleed screw

- 3 FKM o-ring 4 PTFE back-up ring 5 Valve stem
- 6 Valve bonnet
- 7 Dust cap 8 Valve "T" handle
- 9 Set screw10 Slotted spring pin

- 1 Valve packing stem 2 Valve packing bonnet 3 Packing washer
- 4 Packing
- 5 Packing washer
- 6 Jam nut
- 7 Packing adjustment screw